Catalogue of Results 2003



Royal-Melbourne COMPETITION

Sponsored by









The Royal Agricultural Society of Victoria PUTTING THE BEST ON SHOW

#### The Royal Agricultural Society of Victoria Limited ACN 006 728 785

Royal Melbourne Showgrounds, Ascot Vale, Victoria 3032 Australia Tel: (03) 9281 7444 Fax: (03) 9376 2973 email:rasvadmin@rasv.com.au

#### **LIST OF OFFICE BEARERS**, 2003 - 2004

#### PATRON-IN-CHIEF

TBC

#### **PATRON**

Mr John Landy, AC, MBE Governor of Victoria

#### **BOARD OF DIRECTORS**

J.H. Seymour (Ch) B.E. Laws I.I. Bucknall C.R. Lyons J.M. Burston G.J. Phillips R.C.E. Cust G.J. Sheppard C.J. Fox S. Spargo

#### PRESIDENT

J.H. Seymour

#### **CHIEF EXECUTIVE**

Stephen Carter

#### **COMPANY SECRETARY**

Adnan Mansour

Competition Administration Phone: (03) 9281 7407 or (03) 9281 7429 Fax: (03) 9376 2973 Email: compadmin@rasv.com.au

#### **Acknowledgements**

#### **Sponsors**

Castricum Bros, Dandenong

The Weekly Times

LAMBPLAN

Meat and Livestock Australia Ltd. (MLA)

#### **Personnel**

Theo Castricum, Castricum Brothers, Dandenong

Dr Alexander Ball, Manager, LAMBPLAN, MLA

Dr Robert Banks, Project Manager, Genetic Improvement, MLA

Ian Ross, MLA Co-ordinator, Supply Chain Management Program - Sheep

Stephen Field, Statistician, LAMBPLAN

Francis Cox, Project Manager, VQA Australasia

Nick Linden, Lamb Industry Development Officer, DNRE, Rutherglen

Michael Burston, Councillor, RASV

John Fox, Councillor, RASV

Stephen Christopher, Competition Co-ordinator, RASV

#### Introduction

Jack Seymour
President
The Royal Agricultural Society of Victoria Limited

Welcome to the presentation of the results for the 2003 RAS Prime Lamb Carcase competition.

The format for this commercial competition was introduced last year and accepted by the industry as a relevant and valuable source of information for producers and seed stock breeders in performance evaluation.

At this stage the competition better suits the heavier lambs produced for the export market, however endeavours are being made to have a similar process applied to assess lambs produced for the domestic trade. Unfortunately the growth of entries anticipated as the competition becomes established was handicapped this year by the widespread drought conditions experienced by many producers.

The competition attracted twelve entries representing some 2,500 lambs with pleasing features being the number of new entrants and the diverse genetic background of the drafts.

It is an exciting time to be involved in the prime lamb industry with unprecedented demand for lambs meeting the specifications dictated by a more quality-conscious consumer.

With considerable advances in genetic predictability and knowledge of more concentrated supplementary feeding to produce consistently high quality, steps are being taken to stretch the periods of supply beyond the historic seasonal peaks.

While the industry is providing producers with favourable returns, producers will continue to invest in technology and adopt new systems and management practices to further strengthen the prospects for the future.

Much of the success and mutual benefit that those in the industry are currently enjoying has been brought about by the prudent endeavours and favourable alliances established over recent years by our sponsors.

Special thanks to Theo Castricum and those involved in the family company Castricum Brothers of Dandenong for the support, co-operation and application of VIAscan technology that has made this competition possible.

We also extend our appreciation to lan Ross and all associated with Meat and Livestock Australia for the outstanding contribution to the industry, and this competition.

Sincere thanks also to the Weekly Times for its ongoing support and promotion of the competition as well as the wide range of other activities with the Society.

Congratulations to the winners of the competition and our thanks to all who have participated.

We look forward to more favourable seasonal conditions and a significant growth in entries in 2004.

#### **Exhibitors**

I.I. & D.E. Hocking, Lucindale, SA

D. & H. McKenzie & Son, Timboon, Vic

W.M. & K. Agnew, Millicent, SA

Uondo Pastoral Co., Kerang, Vic

Sudholz Farm, Kotupna, Vic

G.K. Oliver, Inverleigh, Vic

Kentucky P/L, Corowa, NSW

Uondo Pastoral Co. Kerang, Vic

Mount Ireh Estate, Longford, Tas

Kryden Trust, Meander, Tas

KA & P Jacobs, Hall, NSW

Gleeson Bros, Wakool, NSW

#### **Awards**

First Prize - \$4,000 Gleeson Bros, Wakool, NSW

Second Prize - \$2,000 I.I. & D.E. Hocking, Lucindale, SA

Third Prize - \$1,000 W.M. & K. Agnew, Millicent, SA

#### Genetic opportunities to improve Lean Meat Yield (LMY)

Dr Alex Ball, Manager LAMBPLAN



The prime lamb market is calling for better lean meat yields. Stud breeders can expect increasing pressure to improve the genetic information which they provide to their clients, so that they, in turn, can produce lambs which meet this market for higher yielding lambs.

The first question that commercial breeders generally ask is, "which breed is best for yield"? The answer is that no particular breed is better or worse than any other breed, as the variation within a breed is the same as, or even greater than the variation between breed, or breed types. Yield can be improved by the careful selection of the right animals within each breed. Commercial producers should be aware of carcase traits in both ram and ewe selection if they are to improve lean meat yield.

Single trait selection for growth, leanness or muscling offers very little for the stud breeder who is aiming to improve yield (see table on next page). The greatest response in lean meat yield will be achieved by selecting for improved growth and leanness.

However, seedstock and commercial breeders should be aware that although LMY is a measure of the total meat yield, it does not indicate where that meat is located and hence, what the value of that meat will be. For this reason, seedstock breeders should be conscious of the need to improve muscling in higher value primal cuts.

Lambs which are sired by terminal sire rams with higher Estimated Breeding Values (EBVs) for growth will be leaner and will have a higher LMY at the same age and weight, compared with lambs which are sired by rams with average or lower EBVs for growth.

The Maternal Central Progeny Test (MCPT) has already demonstrated that the variation within a breed or breed type is likely to be far greater than the variation between maternal breed types for growth, leanness and eye muscle area of their progeny. This can be expected to extend to lean meat yield. Maternal breeders (breeders of prime lamb dams) who wish to increase yield can use the dollar indexes in LAMBPLAN.

These indexes have appropriate weightings for growth, leanness and muscling, as well as placing pressure on improving maternal performance and reproductive ability.

For commercial breeders who are using Merino ewes as prime lamb mothers, Merino Genetic Services (MGS) provides information on growth, carcase traits, reproduction and disease resistance. This information can be used to select replacement Merino rams that not only improve wool value, but also add flexibility — the option to produce prime lambs from their daughters.

#### How can genetics be used to improve Lean Meat Yield?

EBVs for post weaning weight (PWWT), fat (PFAT) and eye muscle depth (PEMD) also influence the lean meat yield of a carcase. Lambs with heavy carcases, that are lean and also have thicker muscles, will have a higher lean meat yield. This can be improved by using EBVs for the other three traits.

You must have feedback in order to monitor progress and make the necessary decisions about what traits to emphasise when purchasing rams and ewes. There are basically four combinations of growth and leanness, set out in the following table that you need to consider.

In making your decisions, it is very important to recognise that the selection of maternal sires, for breeding first cross ewes, has an enormous influence on the ability of the subsequent second cross or terminal lambs, to produce carcases with a high LMY. The Maternal Central Progeny Test program has demonstrated that by selecting superior maternal sires, returns from second cross progeny can be improved by up to \$35.00 per ewe per year. To assist in selecting animals for several traits, commercial breeders can use selection indexes.

The Carcase Plus index places 60% of emphasis on weight or increasing growth rate, 20% on reducing fatness and 20% on greater muscling. So it is an index that can be used to improve LMY. The Carcase plus index is calculated using post-weaning information which has been shown as the age where the majority of lambs are slaughtered, at ages of 6-8 months. This selection index rates animals on their ability to breed heavy, lean and well-muscled progeny, which meet the weight and fat specifications of heavy domestic and export markets.

The EBV specifications recommended for improving LMY with either Merino or crossbred ewes and the reasons for those recommendations are set out in the following table.

	nformation h LMY	Improvement required	Target traits
Low	Low	Improve growth and carcase traits of rams.	PWWT
		Improve carcase and maternal traits of ewes.	PEMD
			MWWT
Low	High	Improve growth rate of sires and	PWWT
	AND	maternal traits of ewes.	MWWT
High	Low	Improve carcase traits of both rams and ewes.	PWFAT
			PWEMD
High	High	Increase number of lambs.	Fecus on
			Number of lam

Lamb carcase weight (C.Wt.) and ewe type		EBV Specificatio	ns and Reasons for F	Recommendation
18 - 22kg C.Wt. lambs from	PWWT	PFAT	PEMD	Carcase Plus Index
XB ewes	4 - 6 +	< - 0.5	> 0	140 +
	Note: If PW	/WT is > 8 then	PFAT range should l	be between – 0.5 and 0.
	rates and wil	I have greater caress ewes are usual	case weights at given a ly fatter, rams should ha	duce lambs with faster growth ges. As new season lambs ave average to below average gh then pressure on fat should
18 - 22kg C.Wt.	<u>PWWT</u>	PFAT	PEMD	Carcase Plus Index
lambs from Merino Ewes	4 - 6 +	< 0	> 0	140 +
	particularly i			ressure on fat lower, is shorter. Emphasis on
24kg + C.Wt.	PWWT	PFAT	PEMD	Carcase Plus Index
XB ewes	6 +	< - 0.8	> 0	154 +
	EBVs for fat v negative EBV with higher E	will produce leane s for fat will produce MD EBVs tend to	er lambs. Selecting sire uce higher yielding lam	enge. Sires with negative es with higher growth rate and lbs. Please note that animals Therefore pressure placed on
24kg + C.Wt.	PWWT	PFAT	PEMD	Carcase Plus Index
lambe from	6 +	< - 0.6	> 0.2	140 +
lambs from Merino ewes				XB ewes. However it is

#### Note:

If lambs are 10-12 months of age at turn-off then consideration could be given to using yearling EBVs, such as YWT, YFAT, YEMD, and the 60:20:20 index based on yearling EBVs.

# These are general guidelines and breeders should make adjustments for their personal situation and consult with their ram breeders to determine the most appropriate sire selection.

	Te		E EBV GUIDELIN ORT MARKETS	ES
Carcase weight and ewe type	EBV	/ Specificatio	ns and Reasons 1	for Recommendation
24kg + C.Wt.	PWWT	PFAT	PEMD	Carcase Plus Index
lambs from XB ewes	6+	<-0.8	>0	155 +
		•		ner lambs. Selecting sires with produce higher yielding lambs
24kg + C.Wt.	PWWT	PFAT	PEMD	Carcase Plus Index
lambs from Merino ewes	6 +	< - 0.6	> 0.2	150 +
26kg + C.Wt.	in the genes	for fatness and lso be slightly p	growth amongst Me	as there is significant variation rino ewes. In general Merino ittle more emphasis on  Carcase Plus Index
lambs from	8 +	< - 1.0	> 0.0	165 +
XB ewes	Getting 2, 3 biggest limi achieved bu	or 4 fat score 2 tation in 2nd cro	6kg plus lambs is a coss 26kg lambs is the need to be maximised	challenge but achievable. The e maternal genetics. It can be d and purchase rams between -
26kg + C.Wt. lambs from	PWWT	PFAT	PEMD	Carcase Plus Index
Merino ewes	8 +	< - 0.8	> 0.2	165 +

Clearly the opportunities for making significantly higher dollar returns from lamb production are demonstrated in this competition. The key to making improvements in lean meat yield is access to feedback information for weight, fat and LMY on an adequate draft of lambs that have been sold over the hooks.

The results from this competition show that producers that have feedback information are well placed to identify low performance animals and as a result determine where deficiencies in genetic resources or management are contributing to this low performance.

The results of this competition also demonstrate to processors, such as Castricum Brothers, the opportunity for improvement of compliance to market specifications that producers can achieve through direct transfer of information from processor to producer. The long-term sustainability of the Australian lamb industry rests with the communication that processors and producers develop.

#### EDGEnetwork®-Improving Lean Meat Yield

#### **Lean Meat Yield**

Understand lamb description systems and specifications

This one day workshop will assist you to understand the relationship between lean meat yield and the profitability of your prime lamb enterprise.

At the conclusion of the training you will be able to:

- Identify customer needs;
- Understanding market specifications; analysing and rating carcases;
- Analyse carcase feedback sheets;
- Understand how genetics, nutrition, feed supply and health influence Lean Meat Yield;
- Identify opportunities and strategies for improving productivity and returns;

"Essentially, weight and leanness drive dollar returns for lamb producers selling over-the-hooks."

#### Dr Alex Ball

LAMBPLAN Manager Meat and Livestock Australia

#### **Effective Breeding for Lambs**

#### Use genetic techniques to generate wealth

This one day workshop will help you to evaluate the effectiveness of your breeding program and determine strategies to better match genetics and management with market requirements.

At the conclusion of the workshop, you will be able to:

- Understand the impact of genetics on production and profitability;
- Evaluate an existing production program
- Analysis the gap between current and desired performance
- Understand LAMBPLAN Estimated Breeding Values (EBVs)
- Use EBVs to select rams to improve Lean Meat Yield and meet specific prime lamb market requirements

"I set some target EBVs for my situation. I produce lambs for the export market so set high growth rates and good muscling as my targets."

#### Craig Grant

Prime lamb producer, Pigeon Ponds, Victoria

To get further information in relation to either of these courses please contact

Catherine Addinsall at RIST on 1800 88 3343

#### Some observations from the carcase competition results

#### **Dr Robert Banks**


Project Manager, Genetic Improvement, MLA

The aim of the competition, and commercial production for the North American market, is to achieve high carcase value (c/kg). This is achieved through the production of heavy carcases that are high in Lean Meat Yield %.

Outstanding carcases/groups therefore achieve two things:

- High carcase weight
- High lean meat yield (%)

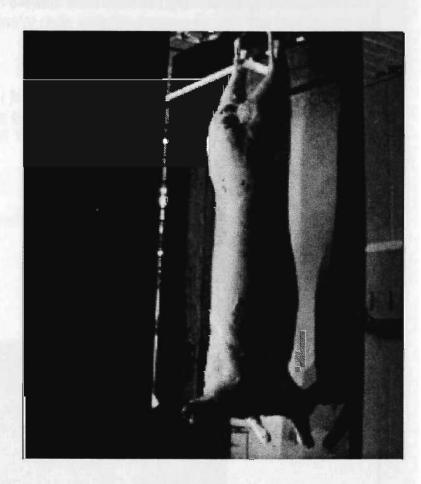
Lean Meat Yield is closely related here to value in c/kg — because high Lean Meat Yield means high earning or processing efficiency — each kilogram handled earns maximum return.





## What is the VIAscan® Sheep Carcase System (SCS)?

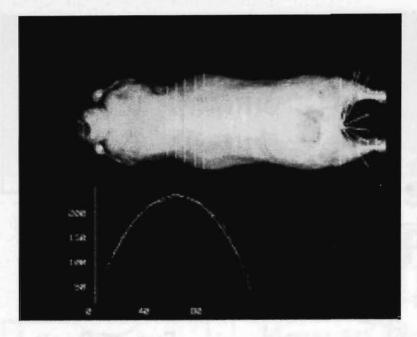
VIAscan is a technology developed by MLA based on Video Image Analysis. Applied to sheep and lamb, it collects a dorsal view of the whole carcase and extensively measures the dimensions and colours over the carcase. It combines this information with other kill floor data such as body identification and carcase weight to produce a series of objective measurements or predictions about the carcase.

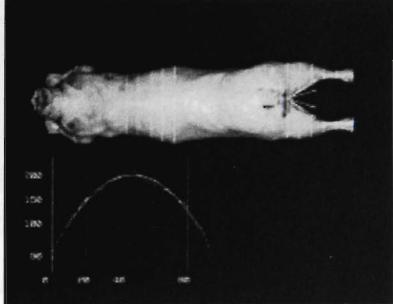




## What does it objectively measure and predict?

The VIAscan system objectively measures the shape and size of the carcase overall and in addition, the shape and size of the hind legs and the loin. It also uses the colour information to determine the fat coverage of the carcase. These measurements are not directly commercially valuable, but combined together into statistical relationships developed from large trials, they are able to predict important characteristics about carcases such as the lean meat content, the GR fat score and the weights of the valuable primals.





The lamb population has a range of greater than 11% in lean meat yield. The SCS predicts yield on a statistical basis determined by exact dissection of large trial sets of lambs representing the population.

#### Are these important?

There are several reasons why this information is valuable:

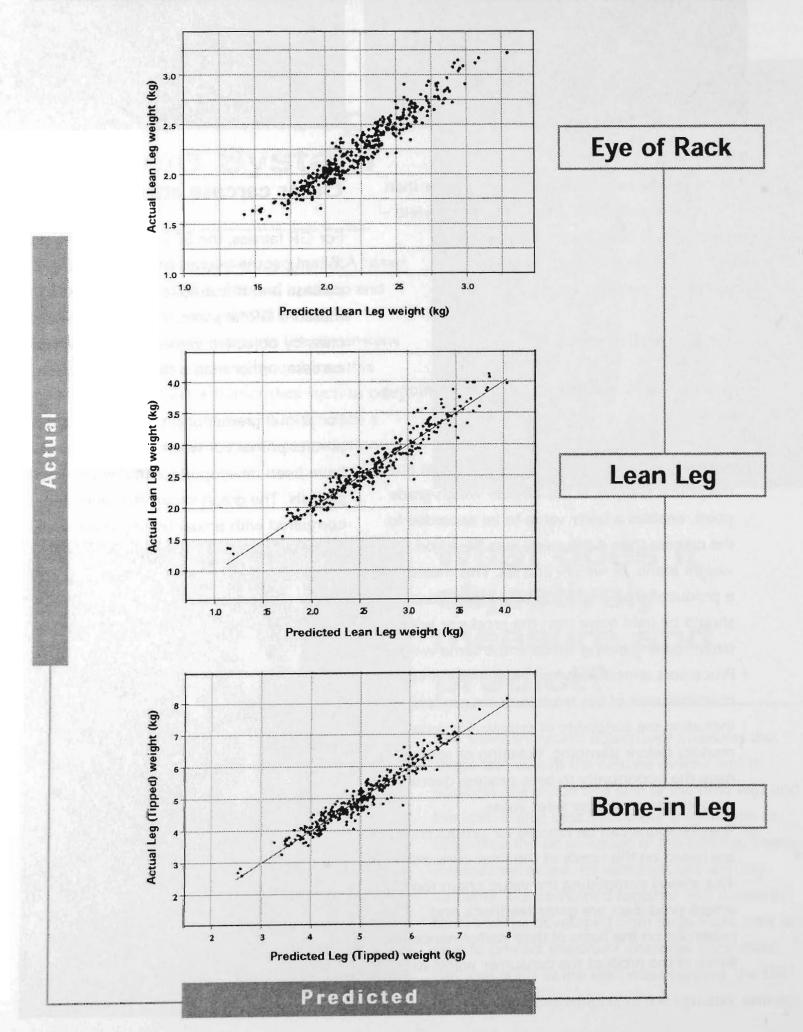
- Knowing the lean meat yield, the fat class and the primal weights at the carcase weigh-grade point, enables a fairer value to be accorded to the carcase than if the value was based on weight alone, or weight and fat. This means that a producer growing lambs with more meat should be paid more than the producer with fatter, lower yielding lambs at the same weight.
- Processors armed with knowledge of the value characteristics of the lamb they are processing, including the suitability of primals for certain markets before stamping, ticketing or sorting, have the opportunity to base process decisions on optimising carcase sales value.
- Specifications can be created for producers that are based on the needs of the final consumer.
   This allows completing the value chain loop where producers are given feedback and rewarded on the basis of their performance, in terms of the product the consumer wants to buy.

#### Other carcase attributes

For GR fatness, the SCS predicts the GR value by looking at the overall fatness and weight of the carcase and is accredited by AUS-MEAT to measure GR fat score. The system predicts the fat class by objective values from all over the carcase, rather than a single site measurement.

For primal predictions, the SCS will objectively predict primal cut weight. At present, equations have been developed for the three important primals. The graph shows the predicted weight compared with actual boning room weights for 360 carcases.

Primal	Range in population	SCS RSD
Eye of Loin	0.32 to 1.08 kg	0.05 kg
Lean Leg	1.54 to 3.21 kg	0.08 kg
Bone-in Leg	2.13 to 4.6 kg	0.13 kg







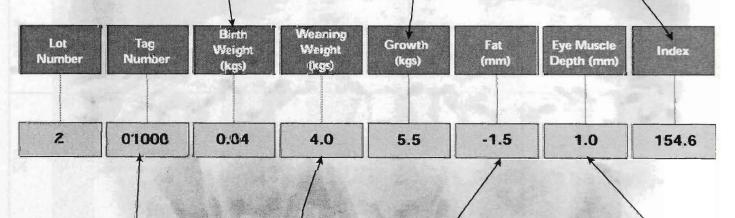
Note: A useful rule of thumb for converting ram EBVs into lamb production is to simply halve the EBV (as rams contribute half the genetics of the lamb)

### Understanding LAMBPLAN EBVs

How to read a LAMBPLAN report:

Animals with low birth weight EBVs produce smaller lambs with potentially less lambing problems due to birth size. Animals with positive EBVs for growth produce lambs that grow quicker and reach target weights in a shorter time. This ram will produce lambs that are 2.75 kgs heavier than a ram with a 0 EBV for growth.

An index is a guide to the value of a ram for a particular market target, rams with higher indexes will produce lambs that are more suited to that particular market.



Tag number of the ram showing the year of birth and the identification.

Animals with positive IEBVs for Wearing Weight (wwt) produce lambs that grow quicker to wearing. This ram will produce lambs that are 2kg hevier than a ram with a 0 EBV for growth.

Rams with a negative EBV for fat produce lambs that are libaner, independent of the weight of a lamb. This ram will produce lambs that are 0.75 mm leaner at the GR site when compared to a ram at 0.

Rams with a positive eye muscle depth figure produce lambs that have more muscle in their carcase independent of weight. This ram will produce lambs that have a 0.5mm deeper eye muscle.



Contact:

LAMBPLAN office on (02) 6773 2948 or fax: (02) 6773 2707 or view the LAMBPLAN website www.lambplan.com.au

# PRIME LAMB CARCASE COMPETITION 2003 ENTRIES

EXHIBITOR INFORMATION	NOITA	CONSIGNMENT	MEAT	DRESSED	SED	DREMIIIM/KG	¢/CARCASE
		QTV	YIELD	WEIGHT	\$/kg		
I.I. & D.E. Hocking	Lucindale	203	53.5%	24.60	\$4.02	\$0.04	\$0.96
D. & H. McKenzie & Son	Timboon	452	51.2%	27.40	\$4.09	90.0\$-	-\$1.73
W.M. & K. Agnew	Millicent	203	53.6%	24.60	\$4.01	\$0.03	\$0.78
Uondo Pastoral Co.	Kerang	215	51.2%	26.54	\$3.95	-\$0.08	-\$2.05
Sudholz Farm	Kotupna	202	51.9%	28.10	\$4.11	-\$0.02	-\$0.69
G.K. Oliver	Inverleigh	300	53.5%	23.70	\$3.92	\$0.01	\$0.35
Kentucky P/L	Corowa	433	52.1%	24.17	\$3.88	-\$0.06	-\$1,49
Uondo Pastoral Co.	Kerang	460	52.8%	24.87	\$3.99	-\$0.01	-\$0.33
Mount Ireh Estate	Longford	217	52.7%	23.20	\$3.81	-\$0.06	-\$1.50
Kryden Trust	Meander	280	52.4%	22.10	\$3.71	-\$0.11	-\$2.35
KA & P Jacobs	Hall	430	52.7%	25.64	\$4.07	\$0.00	-\$0.04
Gleeson Bros	Wakool	203	55.2%	25.22	\$4.15	\$0.13	\$3.40



The Royal Agricultural Society of Victoria Limited
A.B.N 66 006 728 785 A.C.N 006 728 785

Melbourne Showgrounds, Epsom Rd, Ascot Vale, Victoria 3032, Australia.

Telephone: +61 3 9281 7444 Facsimile: +61 3 9376 2973

Email: rasvadmin@rasv.com.au Internet Site: www.rasv.com.au